

SPECIAL RAW BLANKS
The blanks of these rods are finished in a special way to enhance both the aesthetics and the resistance, a real tackle for purists.

MASTER CASTING CONTROL
The special-ribbed high modulus carbon adopted in our range of rods makes virtually every type of casting possible, allowing control and precision never seen before. Every cast will be the far-reaching and accurate cast that you dream of.

Master Lure Control

MASTER LURE CONTROL

Specifically conceived to enhance the efficiency of our lures, this new formula, a combination of the perfect calibration of weights and design of tips and blanks will allow you to control the bait in a surprisingly accurate way, making it even more realistic and irresitable for the catch.









ISEI JAS PRO SPINNING and PRO CASTING

Pure Carbon 30 Tons blanks characterized by an extremely slim hi-modulus carbon material, especially created to have always a rapid tip action, for both models (spinning and casting). The reel seat is a genuine Fuji, Japanese made in nylon, carbon and graphite that allows a great contact with the blank and a superior control of the rod. All of the 8 models have been independently designed for a single technique and this new range covers all the needs enhancing the sensations of the most selective anglers.

The high grade EVA is splitted to help in the casting action and reduce again the already light weight of the rod.

Genuine Fuji K-concept guides and Fuji K-concept micro guides are perfect for use with braids and are well located to increase casting capability.

| CODE | ACTION | LENGTH | C.W. | SECT. | WEIGHT | €UR |
|------------|---------------|---------------|------------|-------|--------|-----|
| NM28111020 | EXTRA FAST ML | 2.03 m / 6'8" | 3.5-10.5 g | 1 | 105 g | |
| NM28111820 | FAST M | 2.05 m / 6′9″ | 5-18 g | 1 | 99 g | |
| NM28112821 | FAST MH | 2.13 m / 7' | 8-28 g | 1 | 105 g | |
| NM28114221 | FAST H | 2.18 m / 7′2″ | 14-42 g | 1 | 109 g | |
| NM28118422 | FAST XH | 2.20 m / 7'3" | 10-84 G | 1 | 131 g | |

USE SPECS:

| CODE | LURE WEIGHT OZ | LINE TEST |
|------------|----------------|-----------|
| NM28111020 | 1/8-3/8 | 5-10 lb |
| NM28111820 | 3/16-5/8 | 6-14 lb |
| NM28112821 | 1/4-1 | 8-20 lb |
| NM28114221 | 1/2- 1 1/2 | 12-25 lb |
| NM28118422 | 3/8 - 3 | 12-30 lb |

STEADY STIFF BLANKS















STEADY STIFF BLANKS

USE SPECS:

| CODE | LURE WEIGHT OZ | LINE TEST |
|------------|----------------|-----------|
| NM28121721 | 3/16-3/8 | 6-14 lb |
| NM28121821 | 1/4-3/4 | 10-16 lb |
| NM28122821 | 1/4-1 | 12-20 lb |
| NM28124221 | 1/2-1 1/2 | 12-25 lb |
| NM28128422 | 3/8 - 3 | 12-30 lb |









30-T powered blank



| CODE | ACTION | LENGTH | C.W. | SECT. | WEIGHT | €UR |
|------------|---------------|---------------|---------|-------|--------|-----|
| NM28121721 | EXTRA FAST ML | 2.13 m / 7' | 5-17 g | 1 | 130 g | |
| NM28121821 | FAST M | 2.18 m / 7'2" | 5-18 g | 1 | 123 g | |
| NM28122821 | FAST MH | 2.18 m / 7'2" | 8-28 g | 1 | 122 g | |
| NM28124221 | FAST H | 2.18 m / 7'2" | 14-42 g | 1 | 147 g | |
| NM28128422 | FAST XH | 2.20 m / 7'3" | 10-84 G | 1 | 153 g | |

special YoutArea 専門の紡績 トラウトのスペシャリスト



Trout Area, fishing style born in Japan, is spreading all over the world and Nomura could not miss to present its flagship rod dedicated to this. Isei Special Trout Area is an extremely light rod - in its longest size it weights only 90 g - and is designed to cast light and ultralight baits with a specific action for spoons.

This amazing fishing tool features a 30 T carbon blank and genuine Fuji® anti tangle-framed guides to avoid any trouble while casting with strength.

The fractioned Fuji® reel seat allows the angler to get the maximum sensitivity and then to feel any bite or touch.

Isei Special Trout Area is a competition rod that will boost the emotions that only Trout Area can give: fighting big trouts with ultralight equipment.













| CODE | LENGTH | C.W. | SECT. | CLOSED | WEIGHT | €UR |
|------------|--------|---------|-------|--------|--------|-----|
| NM22100416 | 1.65 m | 0.5-4 g | 2 | 85 | 70 g | |
| NM22100618 | 1.80 m | 0.5-6 g | 2 | 94 | 80 g | |
| NM22100719 | 1.98 m | 1-7 g | 2 | 103 | 90 g | |













RO/RE/G/ME

The new Hiro Area Game blanks created by Nomura technicians specialized in this renowned Japanese fishing technique represents the right compromise between lightness, fast action and sensitivity, features required to cast spoons from 0.5 to 7 g in the 3 versions. Preformed neoprene handle and ultra lightweight carbon reel seat which places the hand in direct contact with the blank ensuring the maximum sensitivity in fishing action. Hiro Area game is made of carbon 30T and mounts Fuji K-guides. The two sections perfectly fit through a real Spigot joint. This new creation by Nomura will soon become a must for all fans of this sophisticated discipline.



















| CODE | LENGTH | C.W. | SECT. | CLOSED | WEIGHT | €UR |
|------------|--------|-----------|-------|--------|--------|-----|
| NM26000317 | 1.75 m | 0.5-3.5 g | 2 | 90 cm | 91 g | |
| NM26000418 | 1.85 m | 0.8-4 g | 2 | 95 cm | 96 g | |
| NM26000519 | 1.98 m | 1-7 g | 2 | 101 cm | 101 g | |







AKIRA TROUT AREA

Akira has always been synonymous of ultra light fishing and with the new Akira Trout Area, Nomura wants to keep tradition and maintain its high quality standard.

tion and maintain its high quality standard.
This is the ideal tool for those who want to take their first steps into this wonderful technique: its 24 T carbon blank makes the rod extremely light and soft, able to give great emotions also with fish not of great size. Akira Trout Area has an extremely parabolic action, as taught by the Japanese school, and will surely forgive mistakes to newbies while retrieving fishes.

| | | | | | | | | 10000 |
|------------|------------|--------|-------|-------|-------|--------|--------|-------|
| AKIRA TA | CODE | LENGTH | C.W. | CLASS | SECT. | CLOSED | WEIGHT | €UR |
| 1-4 G / UL | NM20510416 | 1.60 m | 1-4 g | UL | 2 | 84 cm | 75 g | |
| | | | | | | | | |
| AKIRA TA | CODE | LENGTH | C.W. | CLASS | SECT. | CLOSED | WEIGHT | €UR |
| 1-4 G / UL | NM20510418 | 1.80 m | 1-4 g | UL | 2 | 93 cm | 84 g | |
| | | | | | | | | |
| AKIRA TA | CODE | LENGTH | C.W. | CLASS | SECT. | CLOSED | WEIGHT | €UR |
| 2-6 G / GL | NM20510619 | 1.98 m | 2-6 g | GL | 2 | 96 cm | 102 g | |











EFHIRO CAMOU FV spinning specialist TROUTRACE TUNING



HIRO CAMU TR meets the technical needs of Trout Area lovers without neglecting the esthetic. The use of Super High modulus carbon with a low resin content makes possible to obtain a blank with Super Slim parabolic diameter, resistant and sensitive to micro spoon and lures. It includes special ultra-sensitive tubular tips, able to transmit every smallest vibration of the bait. The handle section is in splitted EVA, the guides are made of stainless steel with a silicon carbide stone perfect for the use with braided, minimal reel seat, sensitive and ergonomic.



| CODE | LENGTH | C.W. | SECT. | CLOSED | WEIGHT | €UR |
|------------|--------|-----------|-------|--------|--------|-----|
| NM20010518 | 1.80 m | 0.5 - 5 g | 2 | 95 cm | 68 g | |
| NM20010519 | 1.98 m | 0.5 - 5 g | 2 | 103 cm | 73 g | |













SOLID TROUT AREA



New edition of AKIRA Trout Area which contains a good concentrate of technology at the service of Trout Area enthusiasts. The raw material is produced in a low resin content carbon, able to draw a perfect curve, guaranteeing at the same time lightness and great reliability. The tips are in Solid Carbon, ideal for clearly sensing the most delicate bites. It is equipped with ultra-light guides, perfect to preserve the reactivity of the blank while casting very small lures at a considerable distance. The set-up is completed with double EVA handle, minimal, sensitive and ergonomic reel seat.

KIRA 1-5 G















| NM20520417 1.70 m 0.5-4 g UL 2 84 cm 80 g NM20520418 1.80 m 0.5-4 g UL 2 94 cm 83 g | CODE | LENGTH | C.W. | CLASS | SECT. | CLOSED | WEIGHT | €UR |
|---|------------|--------|---------|-------|-------|--------|--------|-----|
| | NM20520417 | 1.70 m | 0.5-4 g | UL | 2 | 84 cm | 80 g | |
| | NM20520418 | 1.80 m | 0.5-4 g | UL | 2 | 94 cm | 83 g | |
| NM20520419 1.98 m 0.5-4 g UL 2 103 cm 85 g | NM20520419 | 1.98 m | 0.5-4 g | UL | 2 | 103 cm | 85 g | |

| CODE | LENGTH | C.W. | CLASS | SECT. | CLOSED | WEIGHT | €UR |
|------------|--------|-------|-------|-------|--------|--------|-----|
| NM20530517 | 1.70 m | 1-5 g | UL | 2 | 84 cm | 80 g | |
| NM20530518 | 1.80 m | 1-5 g | UL | 2 | 94 cm | 83 g | |
| NM20530519 | 1.98 m | 1-5 g | UL | 2 | 103 cm | 85 g | |

TUBULAR TROUT AREA



New version of AKIRA TROUT AREA with tubular tip is available in two actions: ultra-light with action from 0.5g. to 4.0g. and light from 1.0g. to 5.0g. Both develop a distinctly parabolic action able to satisfy the agonists but also the amateurs of this discipline. The super-thin blanks are made of carbon fiber with a low resin content, able to draw a perfect curve, while guaranteeing lightness and great reliability. Through the extremely sensitive tips is it possible to detect every movement of the lure during retrieve. They have ultra-light guides, perfect to preserve the reactivity of the blank while casting very small lures at a considerable distance. Split EVA handle, minimal, sensitive and ergonomic reel seat.





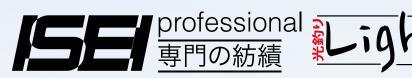








| CODE | LENGTH | C.W. | CLASS | SECT. | CLOSED | WEIGHT | €UR |
|------------|--------|-----------|-------|-------|--------|--------|-----|
| NM20540317 | 1.76 m | 0.5-3.5 g | UL | 2 | 84 cm | 80 g | |
| NM20540418 | 1.86 m | 1-4 g | UL | 2 | 94 cm | 83 g | |
| NM20540519 | 1.95 m | 1.5-5 g | UL | 2 | 103 cm | 94 g | |























The rod for Finesse! New customs design created and cared in every details for all Japan style fishing lovers.

What a marvelous rod Nomura Pro Staff created with the Japanese Engineers!

High modulus carbon, super slim and fast tip action blanks, many sizes from 0 to 36 grams to catch all requirements of the most trendy fishing style:

Light Game, Finesse, Rock Fishing, Drop Shot, Trout Area are perfect for this rod!

Superb genuine carbon Fuji reel seat, minimal handle to control directly and better the soft and hard small lures. Long K style SIC guides guarantee super cast ability even with small weight lures as in the top of the rod Nomura Pro Staff prefers to use for light game SIC Micro guides with high density and light weight.

NOMURA ISEI LIGHT GAME is the best rod to control small lures. Just amazing!

| CODE | LENGTH | C.W. | SECT. | CLOSED | WEIGHT | €UR |
|------------|--------|---------|-------|----------|--------|-----|
| NM25000618 | 1.85 m | 0-6 g | 2 | 95.5 cm | 78 g | |
| NM25000920 | 2.00 m | 2-9 g | 2 | 103.5 cm | 88 g | |
| NM25001022 | 2.20 m | 2-10 g | 2 | 113.5 cm | 95 g | |
| NM25101620 | 2.00 m | 4-16 g | 2 | 103.5 cm | 91 g | |
| NM25101822 | 2.20 m | 5-18 g | 2 | 113.5 cm | 99 g | |
| NM25202822 | 2.20 m | 8-28 g | 2 | 113.5 cm | 100 g | |
| NM25203623 | 2.35 m | 12-36 g | 2 | 121.5 cm | 112 g | |



Nomura Akira is a really fast and enjoyable series of rods, with excellent value for money, it has been developed in measures of 1.98 m, 2.10 m and 2.30m, all with 3 different actions available.

However Nomura has added high quality details and components, like the full EVA handle, to make this series of rods a "must" for the new spinner.

A young and aggressive look, the different actions easily recognizable; a green rod for the lightest action, suitable for trout fishing in the lakes, red for the average action for fishing in the river or sea, and blue for the strongest action, big pikes and bass are its targets.

The high grove EVA handle is split to reduce the weight of the rods.













AKIRA 10 G

| CODE | LENGTH | C.W. | SECT. | CLOSED | WEIGHT | €UR |
|------------|--------------|------|-------|--------|--------|-----|
| NM20501019 | 1.98 m | - | 2 | 104 cm | 100 a | con |
| | | 10 g | | | | |
| NM20501021 | 2.10 m | 10 g | 2 | 111 cm | 109 g | |
| NM20501023 | 2.30 m | 10 g | 2 | 121 cm | 118 g | |

AKIRA 18 G

| CODE | LENGTH | C.W. | SECT. | CLOSED | WEIGHT | €UR |
|------------|--------|------|-------|--------|--------|-----|
| NM20501819 | 1.98 m | 18 g | 2 | 104 cm | 107 g | |
| NM20501821 | 2.10 m | 18 g | 2 | 111 cm | 120 g | |
| NM20501823 | 2.30 m | 18 g | 2 | 121 cm | 126 g | |

AKIRA 28 G

| CODE | LENGTH | C.W. | SECT. | CLOSED | WEIGHT | €UR |
|------------|--------|------|-------|--------|--------|-----|
| NM20502819 | 1.98 m | 28 g | 2 | 105 cm | 113 g | |
| NM20502821 | 2.10 m | 28 g | 2 | 111 cm | 125 g | |
| NM20502823 | 2.30 m | 28 g | 2 | 121 cm | 131 g | |











Hiro Camou FW arises from the need to fish with very sensitive rods, when facing high pressure waters or particularly apathetic predators. This series is perfect for light and ultra-light spinning, equipped with thin and light blanks, able of casting baits, such as micro jig, small minnow or spoon, at a great distance with extreme ease. The construction of the high modulus carbon blank guarantees reliability and a reserve of power sufficient to fight against large specimens. The set-up is really accurate, made with SIC stainless steel guides perfect for braided lines, double splitted handle in EVA, minimal reel seat really sensitive and ergonomic.









| ~ | 3703.30 DRIVE DIES | Marian A Victoria | | 228 N. C. WAR | IN 1 12 WORKSTONE AND | ALC: N. REV. AND STREET, SEC. | 200 |
|---|--------------------|-------------------|---------|---------------|-----------------------|-------------------------------|-----|
| | CODE | LENGTH | C.W. | SECT. | CLOSED | WEIGHT | €UR |
| 9 | NM20010721 | 2.10 m | 1-7 g | 2 | 109 cm | 90 g | |
| 4 | NM20011221 | 2.10 m | 2-12 g | 2 | 109 cm | 115 g | |
| m | NM20011722 | 2.28 m | 4-17 g | 2 | 115 cm | 120 g | |
| £ | NM20012824 | 2.40 m | 5-28 g | 2 | 121 cm | 147 g | |
| J | NM20013519 | 1,98 m | 7-35 g | 2 | 103 cm | 73 g | |
| 1 | NM20013524 | 2.40 m | 7-35 g | 2 | 121 cm | 152 g | |
| J | NM20015021 | 2,10 m | 15-50 g | 2 | 115 cm | 120 g | |
| | NM20014026 | 2.65 m | 10-40 g | 2 | 128 cm | 165 g | |



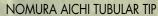












8 casting weights and 8 different sizes. This time the Nomura team has really worked overtime to produce perfection. The need for fishing with highly sensitive rods has led to the design of this series, with a spigot joint and tube jig tip for maximum speed in the strike. The blank of the rod is made using carbon 30 T, one of the most durable yet lightweight carbons which today is used in fishing tackle.

The measures from 6'6" up to 8' will allow you to fish from the boat or from the rocks, with the light jig head, or can also be used at sea when trying to catch a big fish with a long cast from the beach using big hard lures of up to 45 grams.

FUJI guides and reel seat complete the series.





| AICHI 1-10 G - 6'6" | €UR | WEIGHT | CLOSED | SECT. | C.W. | LENGTH | CODE |
|--|------------------|-----------------------------|--|----------|------------------|------------------------|--------------------------|
| | | 122 g | 103 cm | 2 | 1-10 g | 1.95 m | NM20101019 |
| A 161 11 0 10 0 7/ | Partition S. Co. | THE RESERVE OF THE PARTY OF | PART AND TANK | - B | 100 | The Real Property lies | |
| AICHI 2-12 G - 7' | €UR | WEIGHT | CLOSED | SECT. | C.W. | LENGTH | CODE |
| | | 125 g | 110 cm | 2 | 2-12 g | 2.10 m | NM20101221 |
| | | INTRA | A THE FUTURE IN | | All of Section 1 | | Will Manager and Control |
| AICHI 2-12 G - 7'3" | €UR | WEIGHT | CLOSED | SECT. | C.W. | LENGTH | CODE |
| | | 130 g | 117 cm | 2 | 2-12 g | 2.23 m | NM20101222 |
| | | | THE COLUMN THE PARTY OF THE PAR | 2126 | | | And the second second |
| AICHI 3-18 G - 7'6" | €UR | WEIGHT | CLOSED | SECT. | C.W. | LENGTH | CODE |
| A STATE OF THE STA | | 134 g | 121 cm | 2 | 3-18 g | 2.32 m | NM20101823 |
| | 400403 | CB6 1 - 56.2 | THE RESERVE OF THE PERSON NAMED IN | 100 | THE PARTY. | | |
| AICHI 5-24 G - 8' | €UR | WEIGHT | CLOSED | SECT. | C.W. | LENGTH | CODE |
| S S S S S S S S S S S S S S S S S S S | | 142 g | 128 cm | 2 | 5-24 g | 2.44 m | NM20102424 |
| | 1000 | | | TEN NO | - 107 | 10 - 10 | |
| AICHI 8-28 G - 8'6" | €UR | WEIGHT | CLOSED | SECT. | C.W. | LENGTH | CODE |
| | | 167 g | 135 cm | 2 | 8-28 g | 2.59 m | NM20102825 |
| | | | | | | | |
| | | The state of the | SAME DE LEGICIA DE LA CO | A PART A | | | |
| AICHI 10-35 G - 8'6" | €UR | WEIGHT | CLOSED | SECT. | C.W. | LENGTH | CODE |
| AICHI 10-35 G - 8'6" | €UR | WEIGHT 169 g | CLOSED 135 cm | SECT. | C.W. 10-35 g | LENGTH 2.59 m | CODE NM20103525 |
| AND STORY | €UR | | | | | | |
| AICHI 10-35 G - 8'6" AICHI 10-45 G - 9' | €UR | | | | | | |
| AND STORY | CNI / BANK | 169 g | 135 cm | 2 | 10-35 g | 2.59 m | NM20103525 |













FW - 破ることのできない・







SPECIAL UNBREAKABLE CARBON - 5/7 KILOS TESTED RESISTANCE

Whether hunting bass, using a light soft lure, or strong pelagic, using a pencil of up to 85 grams, this series of rods will always live up to your expectations. Almost indestructible, during testing in sea combat the rod lasted for almost two hours without yielding to the force of the fish.

In the great rivers of Europe, such as the Po, the rod has been tested with the 2.4 m action and the 40 grams flipping jig action, to catch a catfish of great weight. Equipped with strong SIC guides, for use with braids.

The high grove EVA handle is split to reduce the weight of the rods, and so with this rod it is possible to use the technique underarm jerk.

NEVER CRACK 5-20 G

| CODE | LENGTH | C.W. | SECT. | CLOSED | WEIGHT | €UR |
|------------|--------|--------|-------|--------|--------|-----|
| NM21002021 | 2.10 m | 5-20 g | 2 | 111 cm | 140 g | |
| NM21002024 | 2.40 m | 5-20 g | 2 | 125 cm | 160 g | |
| NM21002027 | 2.70 m | 5-20 g | 2 | 140 cm | 197 g | |

NEVER CRACK 10-30 G



| i | CODE | LENGTH | C.W. | SECT. | CLOSED | WEIGHT | €UR |
|---|------------|--------|---------|-------|--------|--------|-----|
| | NM21003019 | 1.95 m | 10-30 g | 2 | 102 cm | 128 g | |
| ı | NM21003021 | 2.10 m | 10-30 g | 2 | 111 cm | 156 g | |
| ı | NM21003024 | 2.40 m | 10-30 g | 2 | 125 cm | 180 g | |
| 1 | NM21003027 | 2.70 m | 10-30 g | 2 | 140 cm | 209 g | |

NEVER CRACK 20-40 G

| CODE | LENGTH | C.W. | SECT. | CLOSED | WEIGHT | €UR |
|------------|--------|---------|-------|--------|--------|-----|
| NM21004021 | 2.10 m | 20-40 g | 2 | 111 cm | 171 g | |
| NM21004024 | 2.40 m | 20-40 g | 2 | 125 cm | 196 g | |
| NM21004027 | 2.70 m | 20-40 g | 2 | 140 cm | 221 g | |

NEVER CRACK 30-60 G



| CODE | LENGTH | C.W. | SECT. | CLOSED | WEIGHT | €UR |
|------------|--------|---------|-------|--------|--------|-----|
| NM21005521 | 2.10 m | 30-60 g | 2 | 111 cm | 168 g | |
| NM21005524 | 2.40 m | 30-60 g | 2 | 125 cm | 212 g | |
| NM21005527 | 2.70 m | 30-60 g | 2 | 140 cm | 245 g | |
| NM21005530 | 3.00 m | 30-60 g | 2 | 156 cm | 275 g | |

NEVER CRACK 40-80 G



| | CODE | LENGTH | C.W. | SECT. | CLOSED | WEIGHT | €UR |
|---|------------|--------|---------|-------|--------|--------|-----|
| Г | NM21007521 | 2.10 m | 40-80 g | 2 | 111 cm | 175 g | |
| | NM21007524 | 2.40 m | 40-80 g | 2 | 125 cm | 227 g | |
| | NM21007527 | 2.70 m | 40-80 g | 2 | 140 cm | 265 g | |
| Г | NM21007530 | 3.00 m | 40-80 g | 2 | 156 cm | 295 g | |















K



EXTRA STRONG CLASSIC CONSTRUCTION

New series of rods, powerful and light, for the fishing of large freshwater predators, primarily pikes and catfishes.

Classic timeless design and construction.

Cork handle and Fuji rings and reel seat.







AKIRA HOSHOKU 40-80 G

| CODE | LENGTH | C.W. | SECT. | CLOSED | WEIGHT | €UR |
|------------|--------|---------|-------|--------|--------|-----|
| NM20908024 | 2.40 m | 40-80 g | 2 | 124 cm | 151 g | |
| NM20908027 | 2.70 m | 40-80 g | 2 | 140 cm | 186 g | |
| NM20908030 | 3.00 m | 40-80 g | 2 | 154 cm | 210 g | |

AKIRA HOSHOKU 70-130 G

| CODE | LENGTH | C.W. | SECT. | CLOSED | WEIGHT | €UR |
|------------|--------|----------|-------|--------|--------|-----|
| NM20913024 | 2.40 m | 70-130 g | 2 | 124 cm | 163 g | |
| NM20913027 | 2.70 m | 70-130 g | 2 | 140 cm | 207 g | |
| NM20913030 | 3.00 m | 70-130 g | 2 | 154 cm | 216 g | |























The HARU FW Series has been designed and engineered in collaboration with the best professional European anglers and Nomura Pro Staff.

To highlight the sensitivity and the launch we mounted rings to bridge short and with a number greater than those in the trade, with this type of mounting we exploited to maximum potential of carbon they are made.

Thanks to this type of installation, we maximized the potential of the high modulus carbon, which is the main component of Nomura's spinning and casting rods. In few words we could affirm that lightweight, sensitivity, hardiness and casting power, are the main characteristics which distinguish the new Nomura Haru.

HARU 5-20 G

| LENGTH | C.W. | SECT. | CLOSED | WEIGHT | €UR |
|--------|----------------------------|---|---|--|--|
| 1.98 m | 5-20 g | 2 | 105 cm | 110 g | |
| 2.10 m | 5-20 g | 2 | 111 cm | 120 g | |
| 2.40 m | 5-20 g | 2 | 125 cm | 139 g | |
| 2.70 m | 5-20 g | 2 | 140 cm | 166 g | |
| | 1.98 m 2.10 m 2.40 m | 1.98 m 5-20 g 2.10 m 5-20 g 2.40 m 5-20 g | 1.98 m 5-20 g 2 2.10 m 5-20 g 2 2.40 m 5-20 g 2 | 1.98 m 5-20 g 2 105 cm 2.10 m 5-20 g 2 111 cm 2.40 m 5-20 g 2 125 cm | 1.98 m 5-20 g 2 105 cm 110 g 2.10 m 5-20 g 2 111 cm 120 g 2.40 m 5-20 g 2 125 cm 139 g |

HARU 10-30 G

| | CODE | LENGTH | C.W. | SECT. | CLOSED | WEIGHT | €UR |
|---|------------|--------|---------|-------|--------|--------|-----|
| | NM21103019 | 1.98 m | 10-30 g | 2 | 105 cm | 115 g | |
| i | NM21103021 | 2.10 m | 10-30 g | 2 | 111 cm | 124 g | |
| | NM21103024 | 2.40 m | 10-30 g | 2 | 125 cm | 146 g | |
| | NM21103027 | 2.70 m | 10-30 q | 2 | 140 cm | 170 q | |

HARU 15-40 G

| CODE | LENGTH | C.W. | SECT. | CLOSED | WEIGHT | €UR |
|------------|--------|---------|-------|--------|--------|-----|
| NM21104021 | 2.10 m | 15-40 g | 2 | 111 cm | 129 g | |
| NM21104024 | 2.40 m | 15-40 g | 2 | 125 cm | 137 g | |
| NM21104027 | 2.70 m | 15-40 g | 2 | 140 cm | 180 g | |

HARU 30-60 G

| CODE | LENGTH | C.W. | SECT. | CLOSED | WEIGHT | €UR |
|------------|--------|---------|-------|--------|--------|-----|
| NM21106024 | 2.40 m | 30-60 g | 2 | 125 cm | 157 g | |
| NM21106027 | 2.70 m | 30-60 g | 2 | 140 cm | 184 g | |
| NM21106030 | 3.00 m | 30-60 g | 2 | 156 cm | 214 g | |



DROPSHOT____ SOLID TIP固体先端

HARU DROPSHOT

Ultra thin blanks with 24 Tons hi-modulus carbon.

These rods are based on original Japanese blanks for fishing a wide range of Micro Bait, Mini Cranks and Micro/Small soft baits, the modern all matt black design matches with the modern fishing life style. The special parted (splitted) reel seat is allowing the rod to be even more sensitive, you can touch the blank when you cast or retrieve your lures, and immediately catch at the beginning of the fish attack.

This series offers a range of different actions for light fishing, drop shot techniques, surface fishing with small poppers but also for casting medium size shads.

Gun smoke framed SIC short K style guides and micro guides on the solid tip complete the rods perfectly.















| CODE | LENGTH | C.W. | SECT. | CLOSED | WEIGHT | €UR |
|------------|--------|--------|-------|--------|--------|-----|
| NM20200818 | 1.80 m | 8 g | 2 | 95 cm | 100 g | |
| NM20200820 | 2.00 m | 8 g | 2 | 105 cm | 108 g | |
| NM20201022 | 2.20 m | 10 g | 2 | 115 cm | 120 g | |
| NM20211218 | 1.80 m | 2-12 g | 2 | 95 cm | 101 g | |
| NM20211520 | 2.00 m | 3-15 g | 2 | 105 cm | 109 g | |
| NM20211622 | 2.20 m | 3-16 g | 2 | 115 cm | 115 g | |
| NM20211824 | 2.40 m | 3-18 g | 2 | 125 cm | 129 g | |
| NM20212026 | 2.60 m | 3-20 g | 2 | 135 cm | 139 g | |





HARU LIGHT B-CASTING

The Haru Light B-Casting series is extremely versatile and is suitable for all uses in both fresh and saltwater. From ultra light rock fishing to the light jig for small marine predators, Haru will always always satisfy your needs.













| CODE | LENGTH | C.W. | SECT. | CLOSED | WEIGHT | €UR |
|------------|--------|--------|-------|--------|--------|-----|
| NM21121219 | 1.95 m | 3-12 g | 2 | 102 cm | 89 g | |
| NM21121819 | 1.98 m | 4-18 g | 2 | 103 cm | 97 g | |
| NM21122423 | 2.23 m | 5-24 g | 2 | 121 cm | 117 g | |



Nomura HARU FW Series has been added with a baitcasting version to cover all needs of demanding fishermen who liked our standard Haru very much.

The action was chosen and calibrated by Nomura Pro Staff keeping quality and value for money unchanged.



| CODE | LENGTH | C.W. | SECT. | CLOSED | WEIGHT | €UR |
|------------|--------|---------|-------|--------|--------|-----|
| NM21114021 | 2.10 m | 15-40 g | 2 | 108 cm | 144 g | |
| NM21114024 | 2.40 m | 15-40 g | 2 | 123 cm | 154 g | |







KANJI漢字 Baitcasting

Given the great success of KANJI, Nomura Pro Staff has been asked to develop a baitcasting version of this popular rod good for salt and fresh waters.


Here you are the brand new KANJI BAITCASTING, a perfect pair with ISEI BIG BAITCASTING.











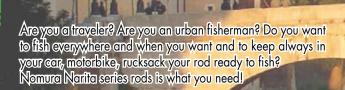


| CODE | LENGTH | C.W. | SECT. | CLOSED | WEIGHT | €UR |
|------------|--------|---------|-------|--------|--------|-----|
| NM21226021 | 2.10 m | 30-60 g | 2 | 108 cm | 128 g | |
| | | | | | | |
| CODE | LENGTH | C.W. | SECT. | CLOSED | WEIGHT | €UR |
| NM21228021 | 2.10 m | 40-80 g | 2 | 108 cm | 134 g | |
| NM21228024 | 2.40 m | 40-80 g | 2 | 123 cm | 155 g | |
| NM21228027 | 2.70 m | 40-80 g | 2 | 140 cm | 188 g | |












DELIVERED IN CORDURA STIFF TUBE













| 2225 | | 0.144 | 05.05 | 0: 0.055 | \.\(\tau\) | SUB |
|------------|--------|---------|-------|----------|------------|-----|
| CODE | LENGTH | C.W | SECT. | CLOSED | WEIGHT | €UR |
| NM27001521 | 2.10 m | 3-15 g | 7 | 48 cm | 120 g | |
| NM27002524 | 2.40 m | 8-25 g | 8 | 49 cm | 138 g | |
| NM27004027 | 2.70 m | 15-40 g | 8 | 55 cm | 153 g | |

HIRONarit

A series of telescopic and 5 sections ultra-compact rods, developed for the modern city fishing or traveler life style anglers, with a really short transport length, it will fit any bag, or basket, and makes easy to take it everywhere.

The ultra thin but very strong blanks offer sufficient power to fight small or big predators.

You can fish anytime, anywhere. So telescopic or 5 sections??

DELIVERED IN MULTISECTION CLOTH BAG





MA 550









| CODE | LENGTH | C.W | SECT. | CLOSED | WEIGHT | €UR |
|------------|--------|---------|-------|--------|--------|-----|
| NM22503019 | 1.96 m | 10-30 g | 5 | 44 cm | 108 g | |
| NM22504019 | 1.96 m | 15-40 g | 5 | 44 cm | 121 g | |
| NM22505019 | 1.96 m | 20-50 g | 5 | 44 cm | 134 g | |

professional 専門の紡績

Super top level two-piece rods engineered by Nomura staff for competition. 3 different sizes, 2 different casting weights can cover every need of the European angler.

The design of Nomura Isei required a long time because it was our intention, and we believe to have succeeded, to build a series of rods that could be used for fishing both from the shore and from the boat. The engineers set out to create a design which would allow the use of both lightweight lures or weighty lures without any precision lost to casting and sensibility.





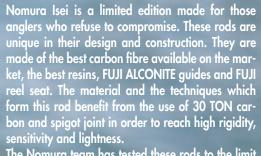












The Nomura team has tested these rods to the limit with fantastic results!

To enable accurate underarms jerk fishing, the first segment below the reel seat has no EVA fitted.



ALCONITE GUIDE

LIGHTER, STRONGER & GREATER DURABILITY FOR MAXIMUM PERFORMANCE



| CODE | LENGTH | C.W. | SECT. | CLOSED | WEIGHT | €UR |
|------------|--------|---------|-------|--------|--------|-----|
| NM22003521 | 2.10 m | 10-35 q | 2 | 111 cm | 151 g | |
| NM22003524 | 2.40 m | 10-35 g | 2 | 125 cm | 158 g | |
| NM22003527 | 2.70 m | 10-35 g | 2 | 140 cm | 177 g | |

ISEI 15-50

| CODE | LENGTH | C.W. | SECT. | CLOSED | WEIGHT | €UR |
|------------|--------|---------|-------|--------|--------|-----|
| NM22005021 | 2,10 m | 15-50 g | 2 | 111 cm | 160 g | |
| NM22005024 | 2.40 m | 15-50 g | 2 | 125 cm | 162 g | |
| NM22005027 | 2.70 m | 15-50 g | 2 | 140 cm | 194 g | |











特殊な弾道スピンロッド



| CODE | LENGTH | C.W. | SECT. | CLOSED | WEIGHT | €UR |
|------------|--------|---------|-------|--------|--------|-----|
| NM23128024 | 2,40 m | 30-80 g | 2 | 125 cm | 191 g | |
| NM23128027 | 2.70 m | 30-80 g | 2 | 140 cm | 220 g | |
| NM23128030 | 3.00 m | 30-80 g | 2 | 156 cm | 260 g | |









This special rod is a real concentrate of cutting-edge technology. The dislocation of the SiC guides and the use of high modulus carbon allow a powerful and accurate action, containing a lot the weight - only 127 g the 2.10 m -.

The tool also mounts a customized screw reel seat in direct contact with the blank and a non-slip rubber insert with a honeycomb pattern, it all for maximum sensitivity and control. Hiro Toxic Green FW is a rod particularly suitable for all-round use in fresh water and is able to stand fights against predators of big size.















| CODE | LENGTH | C.W. | SECT. | CLOSED | WEIGHT | €UR |
|------------|--------|---------|-------|--------|--------|-----|
| NM20023021 | 2.10 m | 10-30 g | 2 | 110 cm | 127 g | |
| NM20023024 | 2.40 m | 10-30 g | 2 | 125 cm | 143 g | |
| NM20024027 | 2.70 m | 20-40 g | 2 | 140 cm | 172 g | |

COXIC



Hiro Toxic Pearl presents the same constructive features of Toxic Green but is characterized by more powerful actions and longer sizes. The customized screw reel seat allows a perfect control of the tool and the special AT Micro Wave System guides greatly improve both the sensitivity and the efficiency of the casts. Finishings and components of the rod are treated against saltiness making it perfect for spinning at sea but we can ensure emotions also in fresh waters with preys of big size!







The MicroWave Line Control System is the most awarded technology in fishing tackle history with a total of 5 worldwide Best of Show innovation awards. The reason: it is the most effective and efficient line control system ever created. The very purpose of line guides are to capture loose line coming off of a reel and control it during the cast efficiently allowing the rod and angler to perform at their best. The results are improved rod reaction and better angler performance.















| CODE | LENGTH | C.W. | SECT. | CLOSED | WEIGHT | €UR |
|------------|--------|---------|-------|--------|--------|-----|
| NM20034024 | 2.40 m | 20-40 g | 2 | 125 cm | 176 g | |
| NM20036027 | 2.70 m | 30-60 g | 2 | 141 cm | 207 g | |
| NM20037030 | 3.00 m | 30-70 g | 2 | 156 cm | 244 g | |

KANJI漢字SALTWATER 海水の

Brand new series of rods conceived and designed to maintain the quality of the product at the highest levels: powered carbon blanks genuine Fuji® guides and reel seat, full saltwater finishing. Four different actions will satisfy all offshore enthusiasts always requiring more and more technical and specific equipment.

The fast tip gives to the rod the possibility to manage the rapid retrieve of the lures at long distances while maintaining great strength to react and easily absorb the bites big predators.











| CODE | LENGTH | C.W. | SECT. | CLOSED | WEIGHT | €UR |
|------------|--------|------|-------|--------|--------|-----|
| NM21234021 | 2.10 m | 40 g | 2 | 110 cm | 114 g | |
| NM21235024 | 2.40 m | 50 g | 2 | 125 cm | 130 g | |
| NM21237027 | 2.70 m | 70 g | 2 | 140 cm | 150 g | |
| NM21239030 | 3.00 m | 90 g | 2 | 153 cm | 200 g | |

2.40m KANJI ** F.c. w. 40-809

KANJI漢字

NOMURA KANJI

The rod for fighting with prey extra-large. Powerful, eye-catching, but also light and strong. The actions of this series are designed for fishing for big pike, catfish and all the great predators of sea and freshwater.

These rods are the answer to the needs of an extreme spinning that requires appropriate action to fish with big jerkbaits, with big crankbaits, spinnerbaits and with the soft baits intended for large fish. Very well designed and superbly finished rods, dedicated to fishing for shore fish in salt water. The shorter size, 2.40 m action 30-70 grams and 2.40 m action 40-80 grams have fast and very fast actions, are suggested for boat fishing, in particular near the rock or when the fish is near the surface.

The size 2.70 m, 3.00 m and today the new 3.30 m have a fast/medium action with a cast of up to 130 grams, so it's perfect for long casts with lures like popper, pencil bait and cast jig. All rods are fitted with special salt water guides, their positioning allows a longer lines release and casting at a greater range. The Kanji series rods have an EVA handle in three sections, a reinforced graphite reel seat and a pleasing finish.



| KANJI | CODE | LENGTH | C.W. | SECT. | CLOSED | WEIGHT | €UR |
|---------|------------|--------|---------|-------|--------|--------|-----|
| 30-60 G | NM21206021 | 2.10 m | 30-60 g | 2 | 108 cm | 138 g | |
| | | | | | | | |

30-70 g

| KANJI |
|---------|
| 30-70 G |
| |

KANJI 40-80 G CODE

NM21207024

LENGTH

2.40 m

2.70 m

| NM21207030 | 3.00 m | 30-70 g | 2 | 153 cm | 194 g | |
|------------|--------|---------|-------|--------|--------|-----|
| | | | | | | |
| CODE | LENGTH | C.W. | SECT. | CLOSED | WEIGHT | €UR |
| NM21209024 | 2.40 m | 40-80 g | 2 | 125 cm | 151 g | |
| NM21209027 | 2.70 m | 40-80 g | 2 | 140 cm | 178 g | |
| NM21209030 | 3.00 m | 40-80 g | 2 | 153 cm | 214 g | |



| CODE | LENGTH | C.W. | SECT. | CLOSED | WEIGHT | €UR |
|------------|--------|----------|-------|--------|--------|-----|
| NM21213027 | 2.70 m | 70-130 g | 2 | 140 cm | 207 g | |
| NM21213030 | 3.00 m | 70-130 g | 2 | 156 cm | 208 g | |
| NM21213033 | 3.30 m | 70-130 g | 2 | 171 cm | 252 g | |



WEIGHT

156 g

190 g

CLOSED

125 cm

140 cm









伊豆 > 海水の **ゴン () ― SW**

This rod is for demanding fishing styles, both in fresh and salt water. The high resistance carbon blank is really stiff and powerful, able to deal with really big and tough fish. It can be used with spinning for pike and catfish or spinning big lures for bluefish or big barracuda.

Saltwater resistance guides excellently for the safe use of large diameters braided lines. The first segment below the reel seat fits no EVA to enable accurate underarm jerk fishing.







IZU 12-20 LB

| | | | | THE POWER | | | |
|---|------------|--------|-----------|-----------|--------|--------|-----|
| Š | CODE | LENGTH | LINE TEST | SECT. | CLOSED | WEIGHT | €UR |
| | NM23002021 | 2,10 m | 12-20 lb | 2 | 111 cm | 160 g | |

IZU 12-30 LB



| CODE | LENGTH | LINE TEST | SECT. | CLOSED | WEIGHT | €UR |
|------------|--------|-----------|-------|--------|--------|-----|
| NM23003019 | 1,95 m | 12-30 lb | 2 | 101 cm | 138 g | |
| NM23003021 | 2,10 m | 12-30 lb | 2 | 108 cm | 160 g | |









黒のHURD-revenge

> ADVANCED SIC GUIDES > BRAID TESTED

> SALTWATER RESISTANT <







The use of 24T carbon in the new Kuro Revenge series, combined with alconite guides and a last generation reel seat, provides a significantly superior casting performance.

A 2.44 m rod and only 119 g of weight will allow you to use lures up to 35 g without losing power and reliability in fight.

Available in 2 and 3 sections, from the Ultra-light version (also found in the most sought-after techniques as Trout Area) to the High 70 g, which can be safely used on bonito or small and medium-sized skipjack.

2 SECTIONS SERIES

| CODE | LENGTH | C.W. | SECT. | CLOSED | WEIGHT | €UR | |
|------------|--------|---------|-------|--------|--------|-----|----------|
| NM20301017 | 1.70 m | 2-10 g | 2 | 89 cm | 79 g | | CLASS UL |
| NM20301521 | 2.13 m | 5-15 g | 2 | 109 cm | 94 g | | CLASS M |
| NM20302018 | 1.83 m | 5-20 g | 2 | 94 cm | 87 g | | CLASS ML |
| NM20303524 | 2,44 m | 15-35 g | 2 | 125 cm | 119 g | | CLASS M |
| NM20305027 | 2.74 m | 20-50 g | 2 | 140 cm | 137 g | | CLASS M |
| NM20306030 | 3.05 m | 20-60 g | 2 | 155 cm | 188 g | | CLASS MH |
| NM20307027 | 2.74 m | 40-70 g | 2 | 140 cm | 160 g | | CLASS H |

3 SECTIONS SERIES

| CODE | LENGTH | C.W. | SECT. | CLOSED | WEIGHT | €UR | |
|------------|--------|---------|-------|--------|--------|-----|----------|
| NM20311521 | 2.13 m | 5-15 g | 3 | 75 cm | 100 g | | CLASS L |
| NM20312024 | 2.44 m | 5-20 g | 3 | 85 cm | 116 g | | CLASS ML |
| NM20312827 | 2.74 m | 7-28 g | 3 | 95 cm | 133 g | | CLASS ML |
| NM20313530 | 3,05 m | 10-35 g | 3 | 106 cm | 160 g | | CLASS M |













EDHIRO SLOW-PITCH

S*þinning* tubular til

The era of vertical techniques has found its maximum expression in the Slow Pitch fishing: the rods allow you to use your favorite leaded "blatt" even with the most difficult drifting stream conditions. The high-modulus carbon construction combined with FUJI guides and reel seat make this a jewel that every Slow Pitch angler should have.

In this "spinning" version with 40-80 g action, we find light and powerful original FUJI ORING guides.



Oring Guides DPS Reel seat















| COD | CODE | | LENGTH | | C.W. | | |
|--------|--------|-----------|--------|---------|------|--|--|
| NM2551 | 10818 | 1.80 m 6' | | 40-80 g | | | |
| SECT. | CLOSED | | W | /EIGHT | €UR | | |
| 1 | 180 cm | | | 106 g | | | |





The Slow Pitch series also includes this special "casting" version with the same quality and power of spinning version.

In this case we find original FUJI ORING microguides and a dedicated FUJI TCS reel seat.









MASTER LURE CONTROL







| CODE | | LENGTH | | C.W. | | |
|--------|----------------|--------|--------|------------|-----|--|
| NM2552 | NM25520818 1.8 | | | 6' 40-80 g | | |
| SECT. | CLOSED | | WEIGHT | | €UR | |
| 1 | 180 cm | | | 114 g | | |

HIRO SLOW-PITCHS

Spinning 100-2009

Always under the Slow Pitch technique, the Hiro series is completed with these 2 new high performance rods designed to challenge the big predators in their natural environment.

The special high-modulus carbon brings the rods to an extra strong action up to 200 a.

This "spinning" version features original FUJI K-FRAME A RING guides and a FUJI DPS reel seat able to withstand the most extreme conditions.



K-Frame A Rings DPS Reel seat







MC MASTER LURE CONTRO

MASTER CASTING





| COD | CODE | | LENGTH | | C.W. | | |
|--------|--------------|--|--------|-----------|------|--|--|
| NM2551 | 12018 1.80 m | | 6′ | 100-200 g | | | |
| SECT. | CLOSED | | | /EIGHT | €UR | | |
| 1 | 180 | | 156 g | | | | |

Casting 100-2009

The Extra Strong series also includes this special "casting" version with the same quality and power of spinning version.

This model features original FUJI K-FRAME A RING guides and a FUJI DPS reel seat able to withstand the most extreme conditions.

Hiro Slow Pitch extra strong gives its best combined with Lexima Camion baitcasting reel.



K-Frame A Rings T-DPS Reel seat







ME MASTER LURE CONTROL

MCC CASTING CONTROL





| CODE | | LENGTH | | C.W. | | |
|------------|--------|-----------|--------|-----------|-----|--|
| NM25522018 | | 1.80 m 6' | | 100-200 g | | |
| SECT. | CLOSED | | WEIGHT | | €UR | |
| 1 | 180 cm | | 157 g | | | |

professional saltwater SURPACIPA





Two offset models with different lengths and actions, extremely powerful for uncompromising fishing aimed mainly at tuna and large tropical predators.

| CODE | LENGTH | LINE TEST | C. W. | SECT. | CLOSED | WEIGHT | €UR |
|------------|--------|-----------|-------|-------|--------|--------|-----|
| NM24115024 | 2,40 m | PE# 4-8 | 150 g | 2 | 174 cm | 340 g | |
| NM24120026 | 2,60 m | PE# 4-8 | 200 g | 2 | 193 cm | 390 g | |









Two models designed primarily for the jerking action, very fast blanks, ideal for fishing from the boat in search of pelagic predators, or in all those situations where a reliable and at the same time light tool is required, so as to guarantee the greater fisherman's fishing comfort.

| CODE | LENGTH | LINE TEST | C. W. | SECT. | CLOSED | WEIGHT | €UR |
|------------|--------|-----------|-------|-------|--------|--------|-----|
| NM24110021 | 2,15 m | PE# 4-6 | 100 g | 2 | 160 cm | 290 g | |
| NM24112022 | 2,25 m | PE# 4-6 | 120 g | 2 | 165 cm | 320 g | |

















30-T Bowered Carbon

MASTER LURE CONTROL

MCC CASTING CONTROL

SALTWATER specially

漢字SEMASTER KANJII






New series of SW rods, offset handle, progressive action, sensitive tip for better management of lures and casting performance. Optimal use both from the shore, to undermine Barracudas, Bluefish and Leerfish, and from the boat for Dorado and small tuna. Ideal for casting jigs, popper and minnow.













| CODE | LENGTH | C. W. | SECT. | CLOSED | WEIGHT | €UR |
|------------|--------|----------|-------|--------|--------|-----|
| NM21240823 | 2,31 m | 10-50 g | 2 | 184 cm | 189 g | |
| NM21240824 | 2,43 m | 15-80 g | 2 | 194 cm | 203 g | |
| NM21241023 | 2,31 m | 10-70 g | 2 | 184 cm | 198 g | |
| NM21241024 | 2,43 m | 20-100 g | 2 | 194 cm | 207 g | |





















After many researches and field testing the Nomura Pro Staff is proud to present this new line of spinning rods specific for coastal cephalopods and also perfect with metal lures such as Nomura Misaki, Umi and Sato.

The Izu Egi series has been thought to meet the needs of fishermen looking for a budget rod without compromising on

FUJI guides and reel seat complete the series and improve this already excellent fishing tool.

Very thin, light and extremely sensitive blanks, ideal for Eging and Light Spinning, new generation long bridge sic rings.

2-8 G / EGI 1-4 TUBULAR TIP



IZU EXTREMA EGING

| CODE | LENGTH | C.W. | SECT. | CLOSED | WEIGHT | €UR |
|------------|-------------|-------|-------|--------|--------|-----|
| NM23130724 | 2.40 m / 8' | 1-7 g | 2 | 123 cm | 106 g | |
| NM23130824 | 2.40 m / 8' | 2-8 g | 2 | 123 cm | 108 g | |

IZU EGI 8-15 g

| • | | | | | | |
|------------|-------------|--------|-------|--------|--------|-----|
| CODE | LENGTH | C.W. | SECT. | CLOSED | WEIGHT | €UR |
| NM23101521 | 2.10 m / 7' | 8-15 g | 2 | 110 cm | 118 g | |
| NM23101524 | 2.40 m / 8' | 8-15 g | 2 | 125 cm | 124 g | |

IZU EGI 9-20 g

| CODE | LENGTH | C.W. | SECT. | CLOSED | WEIGHT | €UR |
|------------|-------------|--------|-------|--------|--------|-----|
| NM23102024 | 2.40 m / 8' | 9-20 g | 2 | 125 cm | 136 g | |

17U FGI 11-21 a

| CODE | LENGTH | C.W. | SECT. | CLOSED | WEIGHT | €UR | | | | |
|------------|------------|---------|-------|--------|--------|-----|--|--|--|--|
| NM23102127 | 2.70 m /9' | 11-21 g | 2 | 140 cm | 159 g | | | | | |

KANJI 漢字EGINGSW海水の







KANJI EGI 2.40 M

Cephalopod fishing is a sport that involves all the spinning fans of the world. This is why Nomura experts have long tested this new series of specific rods to fish with squid jigs. To be able to feel the slight touches of squids and calamari is necessary to use a multi-fiber line, so all three models of KANJI were made of Super Hi Modulus carbon with a low content of resin able to transmit to the hand all the vibrations of the line, ensuring at the same time great resistance and reliability of the rod during the cast. The EVA handle, with conical butt for a perfect control, the rings are SIC long bridge suitable for the use with braided lines. Each of the three versions reports the number of the bait measurement recommended by our experts.











| CODE | LENGTH | C.W. | SECT. | PE# | EGI MAX | CLOSED | WEIGHT | €UR |
|------------|--------|---------|-------|---------|---------|--------|--------|-----|
| NM23112524 | 2.40 m | 10-15 g | 2 | 0.4-1.5 | 3.5 | 125 cm | 124 g | |
| NM23112025 | 2.50 m | 12-20 g | 2 | 0.4-1.5 | 3.5 | 128 cm | 142 g | |
| NM23112526 | 2.60 m | 14-25 g | 2 | 0.4-1.5 | 3.5 | 133 cm | 153 g | |

Saltwater Tuning 海水チューニング

TUBULAR TIP

KANJI EGI 2.60 M